United Kingdom: Abbey

Year-end 2006

London, 1st February 2007







Disclaimer

Abbey & Santander

Abbey National plc ("Abbey") is a wholly owned subsidiary of Banco Santander Central Hispano, S.A. ("Santander") (SAN.MC, STD.N). Founded in 1857, Santander has more than 60 million customers, over 10,000 offices and a presence in over 40 countries. It is the largest financial group in Spain and is a major player in Latin America and elsewhere in Europe, including in the United Kingdom (through Abbey) and in Portugal. Through Santander Consumer it also operates a leading consumer finance franchise in Germany, Italy, Spain and ten other European countries.

Santander has a secondary listing of its ordinary shares on the London Stock Exchange and Abbey continues to have its preference shares listed on the London Stock Exchange. Nothing in this presentation constitutes or should be construed as constituting a profit forecast.

Disclaimer

Abbey and Santander both caution that this presentation may contain forward-looking statements. The US Private Securities Litigation Reform Act of 1995 contains a safe harbour for forward-looking statements on which we rely in making such statements in documents filed with the US Securities and Exchange Commission. Such forward looking statements are found in various places throughout this presentation. Words such as "believes", "anticipates", "expects", "intends", "aims" and "plans" and similar expressions are intended to identify forward looking statements, but they are not the exclusive means of identifying such statements. Forward-looking statements include, without limitation, statements concerning our future business development and economic performance. These forward looking statements are based on management's current expectations, estimates and projections and both Abbey and Santander caution that these statements are not guarantees of future performance. We also caution readers that a number of important factors could cause actual results to differ materially from the plans, objectives, expectations, estimates and intentions expressed in such forward-looking statements. These factors include, but are not limited to, (1) inflation, interest rate, exchange rate, market and monetary fluctuations; (2) the effect of, and changes to, regulation and government policy; (3) the effects of competition in the geographic and business areas in which we conduct operations; (4) technological changes; and (5) our success at managing the risks of the foregoing. The foregoing list of important factors is not exhaustive. When relying on forwardlooking statements to make decisions with respect to Abbey or Santander, investors and others should carefully consider the foregoing factors and other uncertainties and events. Such forward-looking statements speak only as of the date on which they are made, and we do not undertake any obligation to update or revise any of them, whether as a result of new information, future events or otherwise. Statements as to historical performance, historical share price or financial accretion are not intended to mean that future performance, future share price or future earnings (including earnings per share) for any period will necessarily match or exceed those of any prior year.

This presentation is not a form of statutory accounts.

Contents

■ Market environment

Business update

■ Financials

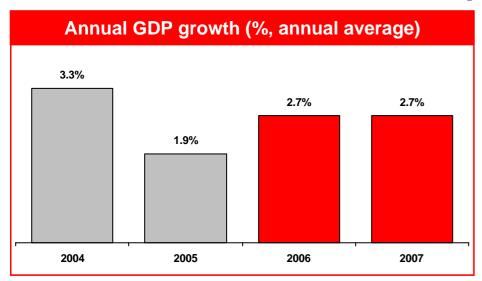
Conclusions

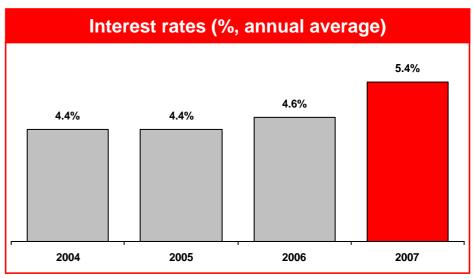
Appendix

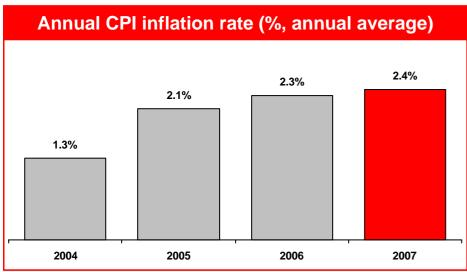


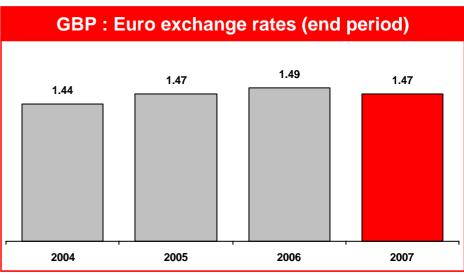


UK economic environment expected to remain relatively benign









- estimated by Abbey

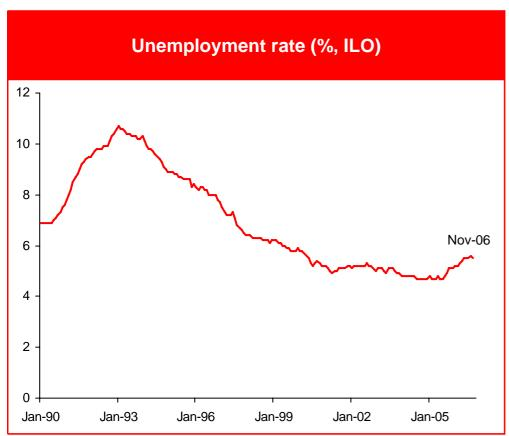




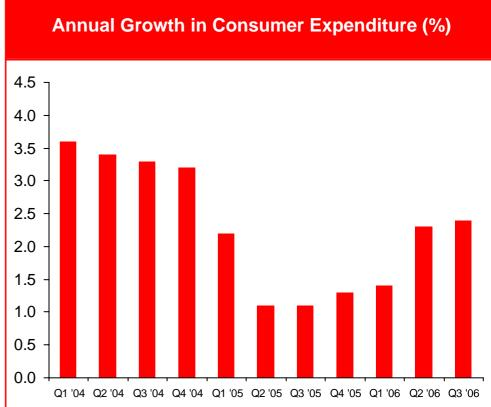


^{□ -} source - Office for National Statistics & Bank of England

Unemployment has gradually trended up, but from a low level, and consumer spending growth has steadied



Source - Office for National Statistics

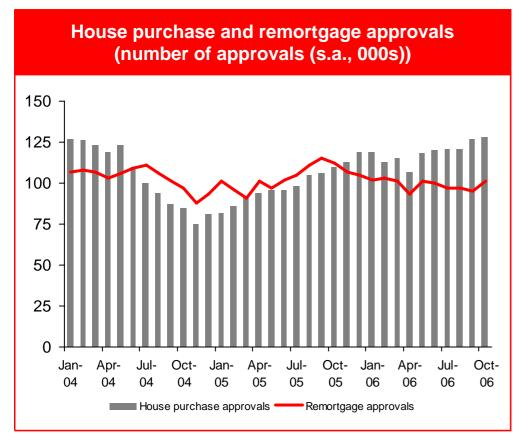


Source - Office for National Statistics

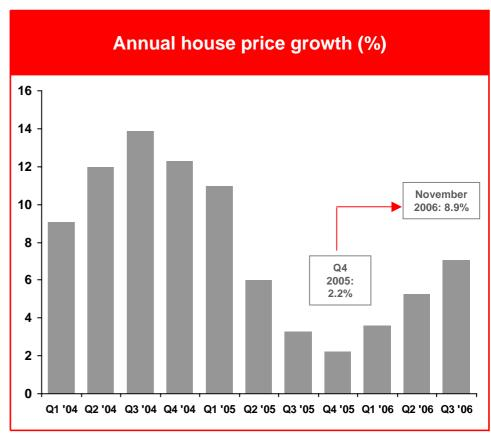




The mortgage market remained strong throughout 2006 and annual house price growth has increased since end 2005



Source - Bank of England



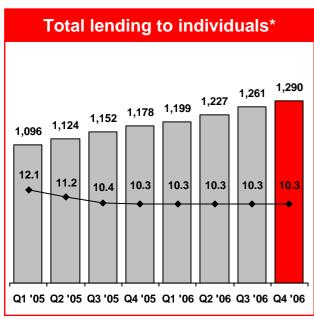
Source - Department for Communities and Local Government







Mortgage lending growth strengthened in 2006, while consumer credit lending growth slowed steadily





- actual market size (£bn)



- estimated market size (£bn)



- annual growth rates (%)

*Please note

- Growth rates are calculated using the Bank of England's methodology this expresses period net lending as a percentage of the prior period stock.
- Q4 figures are based on November YTD official data not yet released







34

37%

Q3 '06

33

35%

Q2 '06

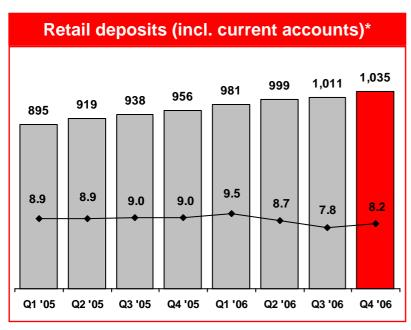
- annual growth rates (%)

32

28%

Q1 '06

Annual growth in retail deposits has been stable, with strong growth in the investment new business market



Source - Bank of England.





Q3 '05

25

16%

23

11%

Q2 '05

22

7%

Q1 '05

Investment new business markets*

29

19%

Q4 '05

Source – estimated by Abbey based on data from Investment Managers Association / ABI / Structuredretailproducts.com.

*Please note:

- growth rates are calculated using the Bank of England's methodology this expresses period net lending as a percentage of the prior period stock.
- Q4 figures are based on November YTD official data not yet released

- actual market size (£bn)

Investment new business data only available on a quarterly basis - quarter 4 2006 data is not currently available.







Contents

Market environment

Business update

Financials

Conclusions

Appendix





Abbey is a key retail participant in the UK banking industry

20	06	hig	hli	ah	ts
		9		9''	

■ residential mortgage stock £101.7bn

■ residential mortgage stock share 9.4%

■ UPL stock £3.6bn

■ customer deposit stock £63.0bn

■ net attributable income £684m

■ branches 712

■ employees (FTE) 17,146

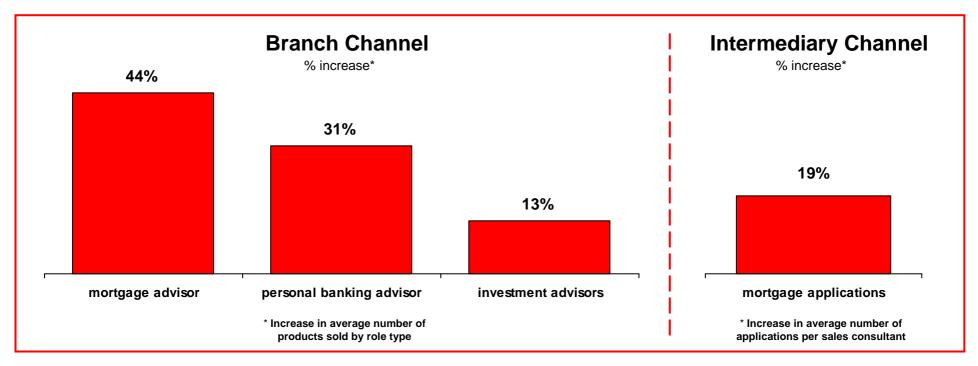
Abbey franchise

- a well established mortgage business ...
 - second largest mortgage lender in the UK
 - strong net lending market share in a competitive environment
- ...and showing potential in other product areas...
 - higher volumes of current account openings and unsecured personal loans in 2006
 - established distributor of protection and investment products
- ...to an attractive customer franchise
 - Abbey has large customer franchise with a strong presence in the "greater than £35k" customer salary band





Sales productivity in both the branch network and intermediary channel has improved in 2006



improvements in sales productivity

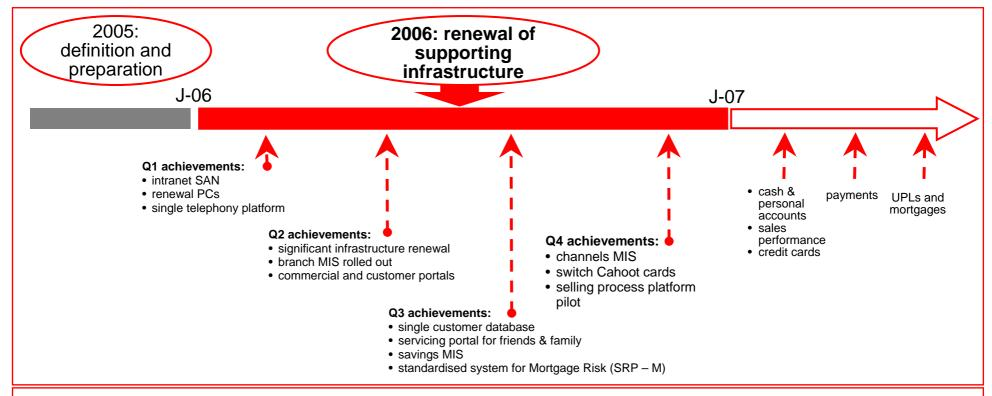
- Branch network delivered solid sales growth across the product range mortgage gross lending up 11%, UPL gross lending up 66% and investment sales up 16%
- c. 100 investment advisors recruited in 2006 to sell investment products in our branches, with an additional 100 FTE approved to be recruited







Partenon on track to improve sales performance further



Achievements in 2006

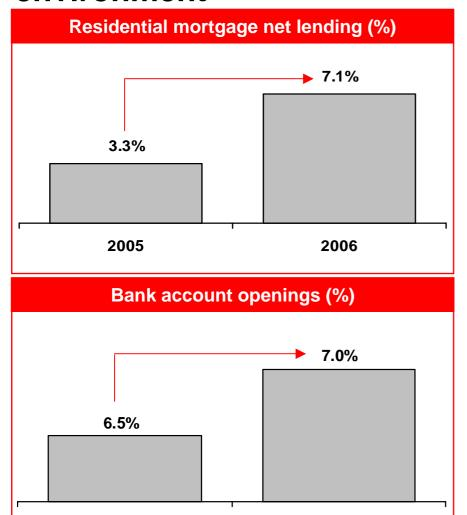
- branch, savings & channel MIS: delivers improved information on performance by channel / product
- commercial and customer portals: offering an integrated vision of the customer (products and relationships) and allows for improvements in sales productivity
- □ single customer database (BDP): single view of the customer improves customer information delivered to the business
- selling and servicing portals pilot: simplifies and improves sales processes
- next steps: continued replacement of Abbey's front-end applications

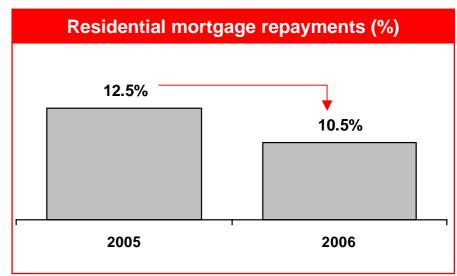


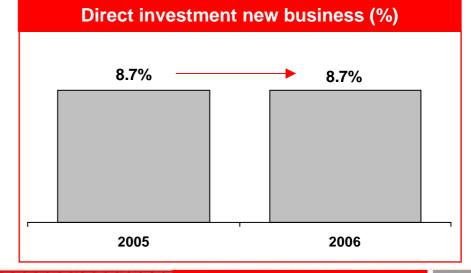




Positive market share trends in a highly competitive environment







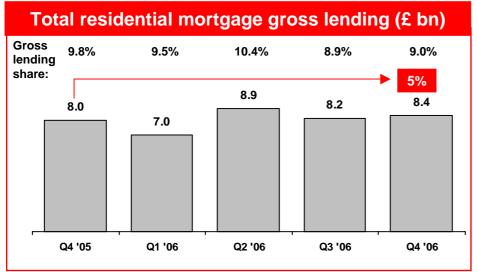
2005

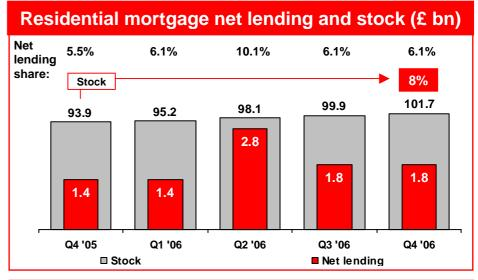


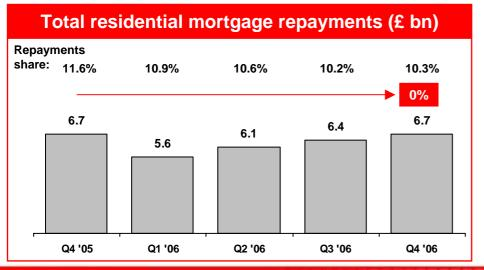


2006

Mortgage performance robust - balancing growth and market share aspirations with a focus on profitability







Comment

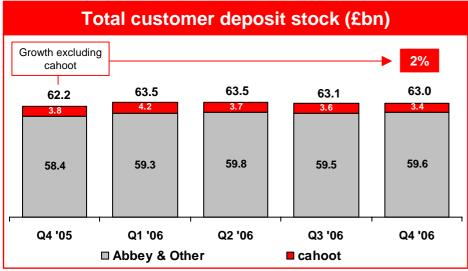
- new business pricing remains competitive, particularly in H2
- moving into growing, higher margin non-standard segments – with improved first-time buyer proposition and launch of new buy-to-let offering in the final quarter
- lower share of repayments (2006: 10.5%, 2005: 12.5%) in part reflecting retention initiatives put in place

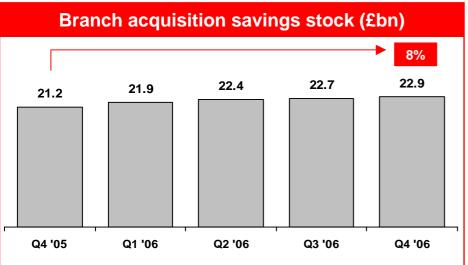


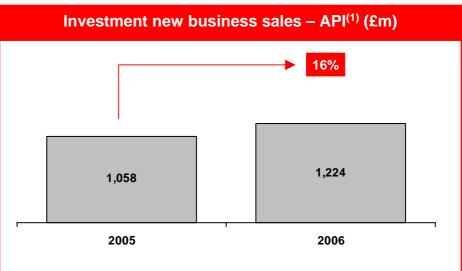




Actively managing for value in the savings portfolio and rebuilding investment capability







Comment

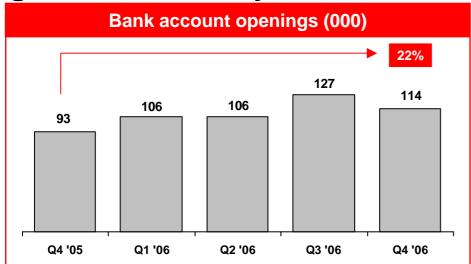
- re-pricing late in the first half impacted deposit flows from low / negative margin accounts
- average liability spreads have improved by 15 bps since Q4 2005 – with income up over 5%
- sustained presence with attractive branch acquisition offering
- investment sales up 16% actively recruiting investment advisors from mid 2006

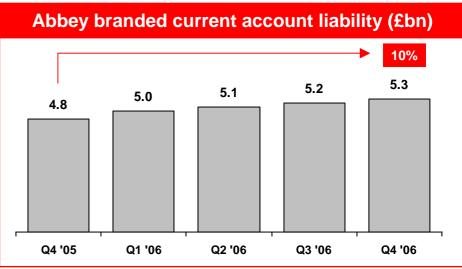


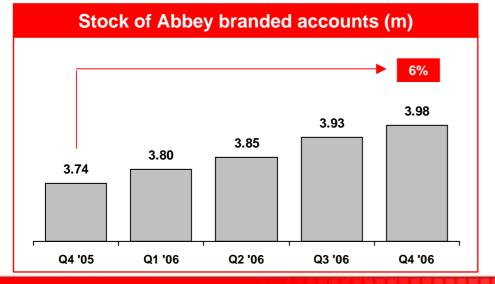




Increase in high value bank account openings with strong growth in liability







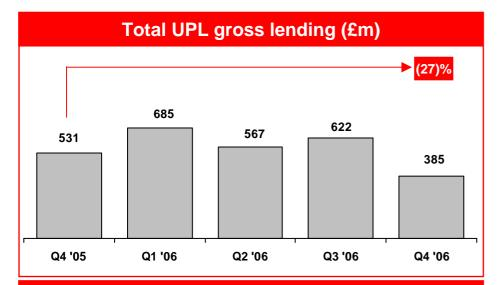
Comments

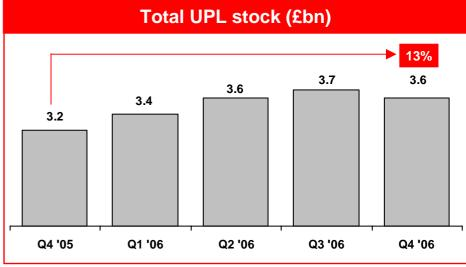
- strong uplift in bank account openings in branch network – with switcher account openings 114% ahead of 2005
- growth of 6% in account base, with liability growth stronger at 10%
- increased current account liability supporting overall liability spreads

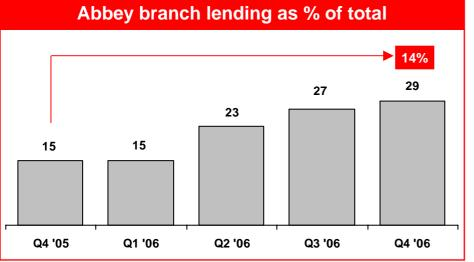




Adapting UPL strategy to focus on existing customers







Comment

- total gross lending up c. 7% year on year
- introduced step change in new business margins in the latter part of 2006, combined with an increased focus on existing customers
- UPL spread helping to support overall asset spread
- Abbey branded UPL balances up 18%







Business update summary

increased channel focus

- increased focus on channel differentiation and performance split between direct and intermediary business
- enhanced channel MI
- targeted improvement in sales capacity focus on investment advisors
- positive sales performance in branches with improved sales productivity

Partenon on track

- significant infrastructure renewal completed, including single customer database
- roll-out of the selling process platform / front end applications commenced
- successful pilot of servicing portal

balancing market share and value

- improved share of net mortgage lending, balancing market share with profitability
- share of mortgage repayments significantly lower than 2005, in part through retention efforts
- improved performance in bank accounts, with strong liability growth
- managing for value in savings, and improving investment sales
- increased focus on growing UPLs through existing customers

sale of life businesses

- sale of life businesses completed 1st September
- commission income from new distribution agreement with Resolution contributed to increased Retail Banking revenues in the final quarter of 2006





Contents

Market environment

Business update

■ Financials

Conclusions

Appendix





2006 results

Profit and loss

- revenue growth of over 5% within targeted range and improving from flat revenues in 2005
- cost reduction of 7% and further FTE reduction following reduction in 2005
- operating "jaws" of 12% are significantly ahead of the sector average and are the best amongst the UK banks for the second year running⁽¹⁾
- Retail Banking revenues benefited from stable margins and balance sheet growth, supported by a strong contribution from AFM and Wealth Management
- an improvement in the cost: income ratio to 55.7% (2005: 62.9%)
- provisions higher than 2005 driven by UPL charges and an increase in the mortgage related charge to from a low base. UPL represents only 4% of retail customer loans, and overall coverage has risen from 70% in 2005 to 83% in 2006
- further improvements in attributable income, up 23% versus 2005







Profit and loss (discontinued life separate)

United Kingdom (Abbey)

Million pound sterling

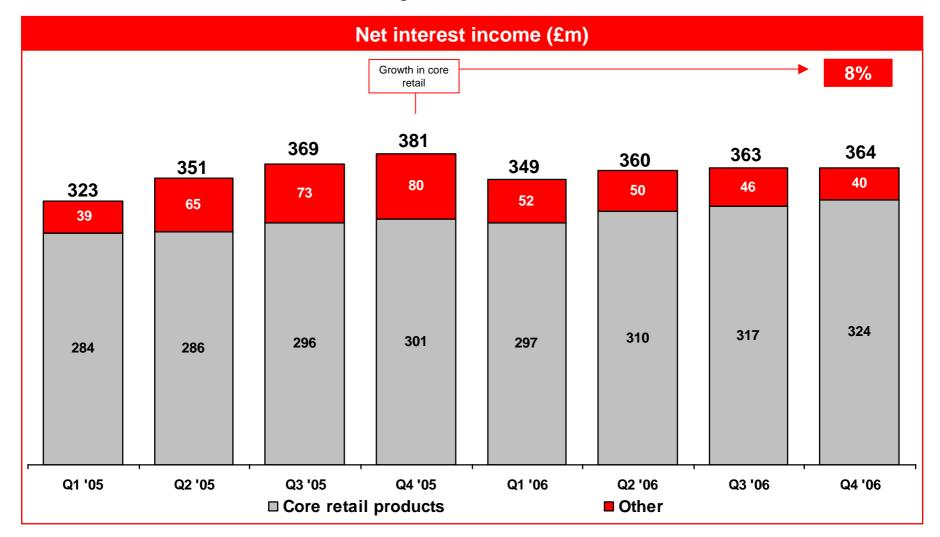
			Variation	
	JanDec. 06	JanDec. 05	Amount	%
Income statement				
Net interest income	1,437	1,424	13	1
Income from companies accounted for by the equity method	2	2	0	17
Net fees	699	648	51	8
Insurance activity	0	_	0	_
Commercial revenue	2,138	2,074	65	3
Gains (losses) on financial transactions	289	236	52	22
Gross operating income	2,427	2,310	117	5
Income from non-financial services (net) and other operating income	29	25	4	16
General administrative expenses	(1,280)	(1,372)	93	(7)
Depreciation and amortisation	(72)	(80)	8	(10)
Net operating income	1,104	882	222	25
Net loan loss provisions	(264)	(218)	(46)	21
Other income	0	52	(52)	(100)
Income before taxes	840	717	124	17
Income from ordinary activity	606	496	111	22
Income from discontinued operations	77	59	18	31
Net consolidated income	684	555	129	23
Attributable income to the Group	684	555	129	23







Improving core retail net interest income growth – reduction in "other" NII in part due to run down of PBU*

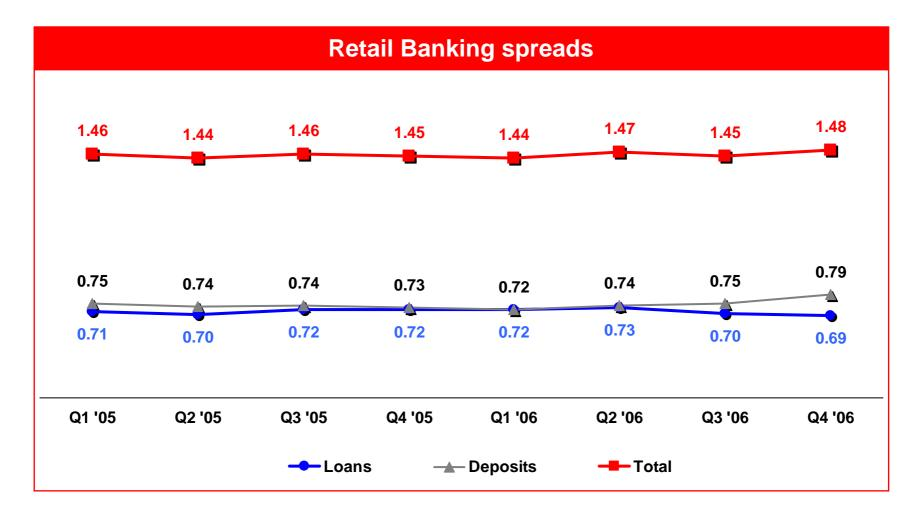








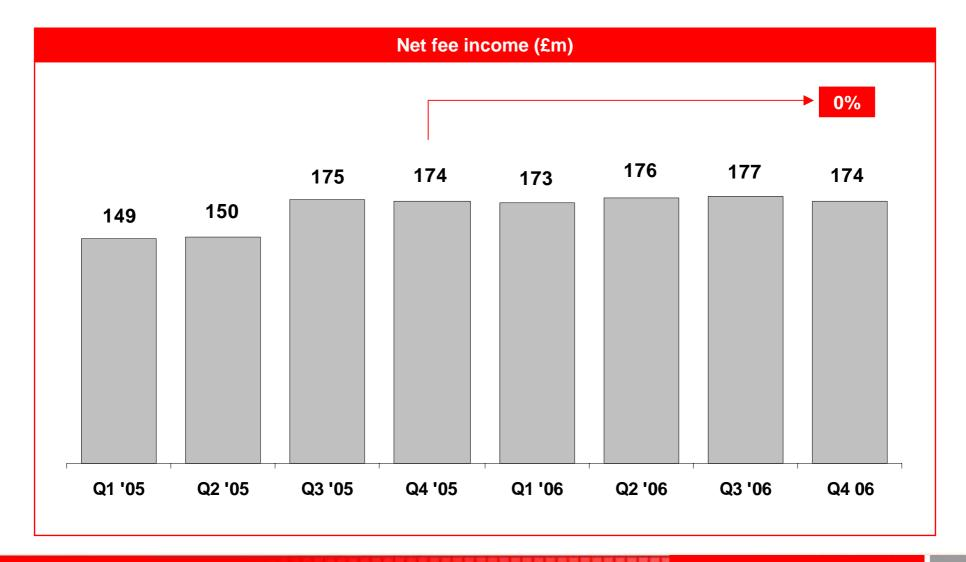
Competitive pressure has impacted asset spreads, offset by a widening of deposit spreads







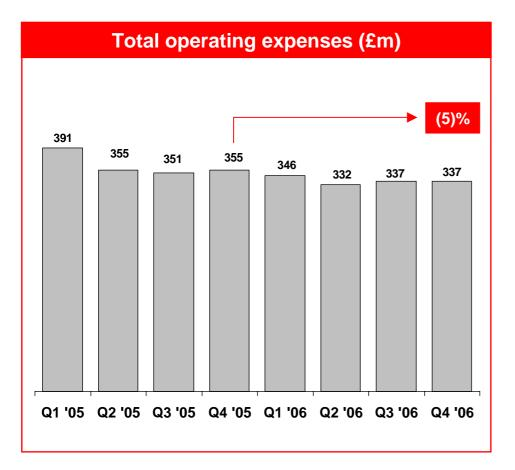
With a stable performance in net fees

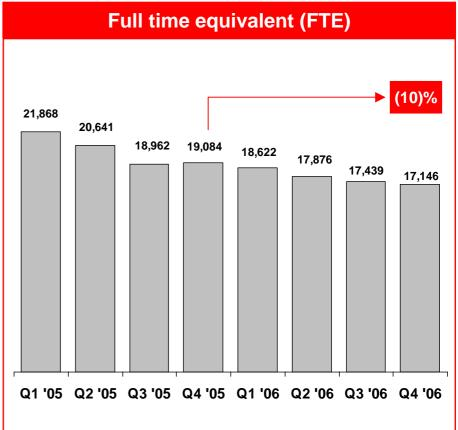






Further cost savings with c. 2,000 FTE reduction to date in 2006, excluding the impact of the sale of life businesses

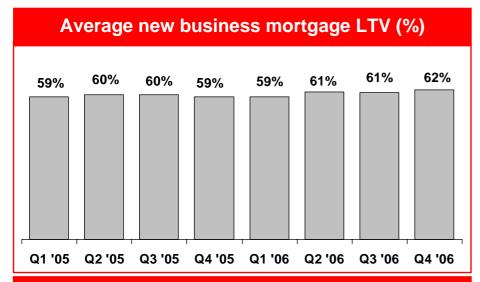


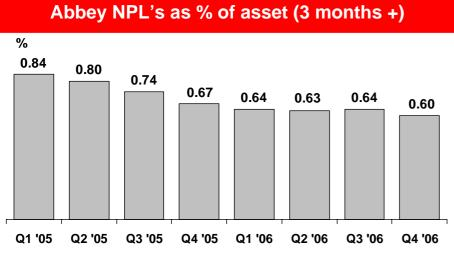


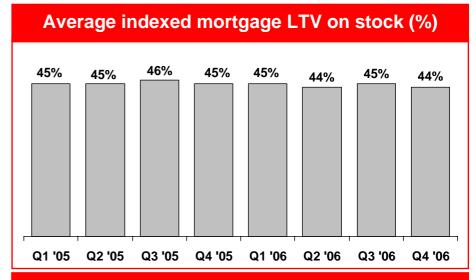




Credit quality significantly better than industry







Credit quality

- the volume of mortgage arrears has decreased since December 2005 through proactive management of arrears
- mortgage credit quality remains better than UK sector
- a more cautious approach to unsecured lending in the second half
- overall coverage ratios have improved





Contents

Market environment

- Business update
- Financials

Conclusions

Appendix





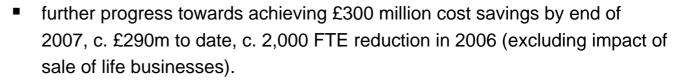
Financial summary

revenue growth on target



- commission income from new distribution agreement with Resolution started to make a positive contribution to revenues in the final quarter of 2006
- Retail Banking growth supported by new Wealth Management division, with strong contribution from Abbey Financial Markets

cost reductions continue



 cost reduction continuing ahead of full Partenon implementation – roll-out of key commercial tools commenced in 2006

low risk

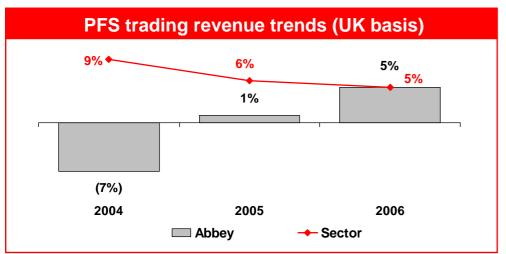
- life businesses sale completed 1st September
- scope to broaden Retail Banking risk appetite from low base
- increased provisions coverage with stable new business loan to value
- capital ratios strong

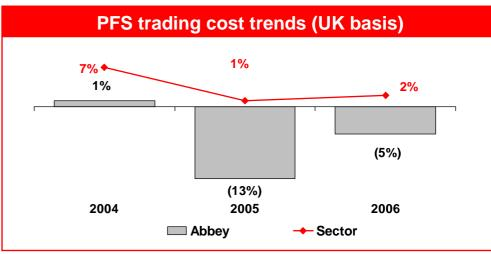


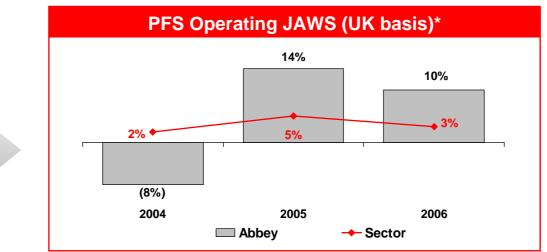




Overall we have improved our performance relative to the sector and our operating "jaws" are the best amongst the UK banks*













Contents

Market environment

- Business update
- Financials

Conclusions

Appendix





Balance sheet

Million pound sterling

			Variation	
	31.12.06	31.12.05	Amount	%
Balance sheet				
Loans and credits*	127.929	117.732	10.197	8,7
Trading portfolio (w/o loans)	41.302	43.869	(2.567)	(5,9)
Available-for-sale financial assets	16	12	3	27,6
Due from credit institutions*	12.211	8.957	3.255	36,3
Intangible assets and property and equipment	3.397	3.562	(165)	(4,6)
Other assets	5.836	32.497	(26.661)	(82,0)
Total assets/liabilities & shareholders' equity	190.690	206.628	(15.938)	(7,7)
Customer deposits*	77.353	75.915	1.438	1,9
Marketable debt securities*	48.924	42.806	6.118	14,3
Subordinated debt	6.332	7.831	(1.499)	(19,1)
Insurance liabilities	48	25.028	(24.980)	(99,8)
Due to credit institutions*	34.260	27.934	6.326	22,6
Other liabilities	21.539	25.533	(3.994)	(15,6)
Shareholders' equity	2.235	1.581	654	41,4
Off-balance-sheet funds	5.578	4.111	1.467	35,7
Mutual funds	5.578	4.111	1.467	35,7
Pension funds	_	_	_	_
Managed portfolios		<u> </u>	<u> </u>	_
Customer funds under management	138.235	155.692	(17.457)	(11,2)
Total managed funds	196.269	210.739	(14.471)	(6,9)

^{(*).-} Includes all stock of concept classified in the balance sheet







Investor Relations
Abbey House
Level 5
2 Triton Square
Regents Place
London NW1 3AN
e-mail: ir@abbey.com
www.abbey.com

Bruce Rush Tel. +44 (0) 20 7756 4275 Simon Donovan Tel. +44 (0) 20 7756 4476 Investor Relations
Ciudad Grupo Santander
Edificio Pereda, 1st floor
Avda de Cantabria, s/n
28660 Boadilla del Monte, Madrid (Spain)
Tel.: +34 91 259 65 14 - +34 91 259 65 20

Fax: +34 91 257 02 45

e-mail: investor@gruposantander.com

www.santander.com







